Imaggio Interiors

Visually inspiring | Crafted to perfection





Vinyl Doors | Aluminium Doors | Supermatt Doors | Abstract Doors | Acrylic Doors | Slab Doors | Sliding Doors | Accessories





CONTENTS

CREATE

VINYL WRAPPED RANGE

PAGES 4 - 51

ALI

ALUMINIUM DOORS

PAGES 52 - 57

SERICA

SLAB SUPERMATT DOORS

PAGES 58 - 59

ALVIC

ABSTRACT DOORS

PAGES 60 - 61

VISION

ACRYLIC DOORS

PAGES 62 - 63

MILANO

VENEER & STONE STYLE DOORS

PAGES 64 - 65

FUSION

SLAB DOORS

PAGES 66 - 67

SLIDE

SLIDING DOORS

PAGES 68 - 69

HANDLES

PAGES 70 - 71

STORAGE

ACCESSORIES & LIGHTING

PAGES 72 - 77

MAINTENANCE

PAGE 78

CREATE

Our create doors are beautifully designed, bespoke and made to measure wrapped doors, with the choice of any door style, in any vinyl finish, we are sure you will find the perfect solution to your home.



CREATE YOUR PERFECT COMBINATION

The Create range of doors are bespoke and made to measure, so you can choose your perfect combination with these easy steps.



Choose from any of our range of 42 styles overleaf



Choose any of our range of 58 colours overleaf



Choose your handle style from Pages 70-71




Choose your special features





CREATE

DOOR STYLES





CURVED DOOR STYLES

Four door styles are available as curved doors, providing contemporary elegance to your home.







Stockholm

CREATE COLOURS

Supermatt SERICA®



Matt



Oak Grained



Gloss



Smooth



Concrete



Light Concrete Dark Concrete



White Texture

Paint Grade

White Paint Grade

Paint Grade foil is primed for paint to be applied and is not recommended to be left untreated

Woodgrains



Please refer to our swatch books and wall charts to choose your colour. These images are for illustration purposes only. Appearances may vary.

CREATE | COLOURS 5







STOCKHOLM





DOOR STYLE

SEE PAGE 4

Stockholm Capri



Stockholm

COLOURS

SEE PAGE 5

Reed Green Oak Grained Gold Harbor Oak

HANDLE STYLE

SEE PAGE 50

Doors & Drawers: Int 109

FEATURES

SEE PAGE 38-42

Aluminium Doors







FOUR PANEL ECLIPSE





DOOR STYLE

SEE PAGE 4

4 Panel Eclipse

COLOUR

SEE PAGE 5

Dust Grey Supermatt

HANDLE STYLE

SEE PAGE 50

Int 91

FEATURES

Glazed with Mirror

ACCESSORIES

Contemporary Cornice OG External Plinth









CAIRO CIRCLE FRETTED

DOOR STYLE

SEE PAGE 4

Cairo 3 Panel
Traditional Cairo 3 Panel Circle Fretted Door

COLOUR

SEE PAGE 5

Light Grey Supermatt

HANDLE STYLE

SEE PAGE 50

Doors: Int 91 Drawers: Int 89

FEATURES

Glazed with Mirror

ACCESSORIES

Square Pilasters
OG External Plinth







REGENCY

DOOR STYLE

SEE PAGE 4

Regency

COLOURS

SEE PAGE 5

Black Oak Graine

HANDLE STYLE

SEE PAGE 5

Int 89

FEATURES

Glazed with Mirror

DOOR STYLE

SEE PAGE 4

Chester

COLOUR

SEE PAGE 5

White Smooth

HANDLE STYLES

SEE PAGE 50

Int 87

Int 88










CAIRO CROSS FRETTED



IN-FRAME SLAB

DOOR STYLE

SEE PAGE 4

In-Frame Slab

COLOUR

SEE PAGE 5

Cashmere Supermatt

HANDLE STYLES

SEE PAGE 50

Int 105







DOOR STYLE

SEE PAGE 4

Chester

COLOUR

SEE PAGE 5

Denim Matt

HANDLE STYLE

SEE PAGE 50

Int 155

FEATURES

Angled Door

Centre Rail Repositioned

Made to measure modification, available on request





DOOR STYLE

SEE PAGE 4

Chester

COLOUR

SEE PAGE 5

Dusky Pink Supermatt

HANDLE STYLE

SEE PAGE 50

Int 315

FEATURES

Angled Door

Centre Rail Removed

Made to measure modification, available on request



SHAKER NO GROOVES

DOOR STYLE

SEE PAGE 4

Shaker No Grooves

COLOUR

SEE PAGE 5

Porcelain Matt

HANDLE STYLE

SEE PAGE 50

Int 155

FEATURES

Angled Door

Tongue & Groove Panelling

















DOOR STYLE

SEE PAGE 4

Chester

COLOURS

SEE PAGE 5

Heritage Green Supermatt

HANDLE STYLE

SEE PAGE 50

Int 89

FEATURES

Tongue & Groove Panelling











ESTORIL

DOOR STYLES

SEE PAGE 4

Estoril

COLOURS

SEE PAGE 5

Dark Grey Supermatt Light Grey Supermatt





ALUMINIUM DOORS

The new standard in luxury aluminium doors

Brushed black aluminium doors

All doors supplied with black hinges, pre-hinge drilled ready to fit.

Also supplied with push to open pistons

3 door sizes available

Smoked glass



Aluminium Standard 715mm x 496mm



Aluminium Tall 1965mm x 496mm 2155mm x 496mm

DOOR STYLE

Aluminium Standard

COLOUR


Brushed Black







ALI | ALUMINIUM DOORS



ALUMINIUM DOORS

The new standard in luxury aluminium doors

Brushed black aluminium doors

All doors supplied with black hinges, pre-hinge drilled ready to fit.

Also supplied with push to open pistons

3 door sizes available

Smoked glass



Aluminium Standard 715mm x 496mm



Aluminium Tall 1965mm x 496mm 2155mm x 496mm

DOOR STYLE

Aluminium Standard

COLOUR

Brushed Black









High Gloss

FEATURE PANEL

Alvic Luxe Light Porcelain

DRAWERS

SEE PAGE 59

Serica Indigo

GLOSS COLOURS



Luxe Light Porcelain Code: Gold 01



Luxe Metallo Code: Forest 02



Luxe Dark Porcelain Code: Gold 02



Luxe Metallo Code: Copper 03



Luxe Metallo Code: Grafitt 04



HARMONY WOODGRAINS

The Milano veneer style doors are available with matching or black multiplex edging for a sleek, contemporary Italian design.



Gold Hudson Oak



Biscotti Hudson Oak



Amaretto Hudson Oak



Cashmere Hudson Oak



Chocolate Hudson Oak



Mink Arvadonna Chestnut



Stone Arvadonna Chestnut



Charcoal Arvadonna Chestnut



Flamed Arvadonna Chestnut

ISLAND UNITS

Charcoal Arvadonna Chestnut

WALL UNITS

SEE PAGE 4 & 5

Biscotti Hudson Oak

MILANO WOODGRAIN

The Milano walnut veneer style slab doors are available in three natural walnut decors. With matching edges, they create a sleek, contemporary Italian design.



Dark Milano Walnut

SAVIOLA STONES

Milano stone style slab doors provide a fantastic stone look within the home.



Concrete Milano Stone



Oxide Milano Stone

FUSION SLAB DOORS

All items in our Fusion Contemporary Slab Doors range are manufactured using the highest quality 18mm thick melamine faced chipboard, edged with the latest matching PVC edge banding to create a perfect contemporary finish.

DOORS

White Textured

DRAWERS

Cashmere

HANDLE STYLE

SEE PAGE 50

Int 316



PLAIN



PAINTED OAK EFFECT






WOOD GRAINS



CONCRETES



Charcoal Flow



REFLECT

4 mirror / 6 glass colours to choose from...



Bronze Mirror



Antique Mirror



Stone Grey Glass



Classic Brown Glass







BOARD OPTIONS

You can choose a wide array of board options from our **Serica, Alvic, Vision, Milano and Fusion** ranges.

Vinyl wrapped options also available upon request.

FRAME OPTIONS







Aluminium Frame

Brushed Black Frame



SLIDING DOORS

Our range of sliding doors are manufactured in our own UK state of the art factory. We have years of expertise to ensure that all products are of the very highest quality.

FRAME

Brushed Black


DOOR STYLE

Nile

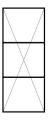
COLOURS

Serica Heritage Green Alvic Syncron Oriental White

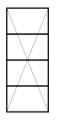
DOOR STYLES



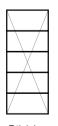
Ribble Single Panel



Ribble 3 Panels



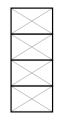
Ribble 4 Panels



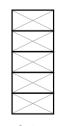
Ribble 5 Panels



Seine 3 Equal Panels



Seine 4 Equal



Seine 5 Equal Panels



Nile 250mm Centre Panel



Rhine 25%/50%/25%Split

HANDLES



Stainless Steel

Int 60	Hole Centres	160mm
Int 61	Hole Centres	192mm
Int 62	Hole Centres	256mm
Int 63	Hole Centres	320mm
Int 64	Hole Centres	409mm



Stainless Steel

Hole Centres 128mm



Stainless Steel

Int 44 Hole Centres

128mm

Screws M4

Int 70 22mm Int 71 25mm



Brushed Nickel

Int 32	Hole Centres	128mm
Int 33	Hole Centres	160mm
Int 34	Hole Centres	256mm
Int 35	Hole Centres	306mm
Int 36	Hole Centres	456mm
Int 38	Hole Centres	758mm



Brushed Nickel

Int 19 Hole Centres 160mm Int 20 Hole Centres Hole Centres 256mm



Polished Chrome

Int 65 Hole Centres 128mm Hole Centres Int 67 Hole Centres 288mm



Matt Chrome

Hole Centres Int 17 Hole Centres

128mm



Matt Nickel

Int 58 Hole Centres 128mm



Matt Nickel

Int 68 Hole Centres 160mm



Create Mugello Door Set Handle (Brushed Nickle)

Int 69 Hole Centres



Pewter

Hole Centres

96mm



Chrome

Int 28 Hole Centres Int 285 Hole Centres

160/192mm 288/320mm



Chrome

Int 29 57mm



Knurled Black

Int 93

Hole Centres Hole Centres

160mm 256mm



Knurled Brass

Int 112 Int 113

Hole Centres Hole Centres

160mm 320mm



Knurled Steel

Int 96 Int 97 Hole Centres Hole Centres 160mm 256mm



Knurled Black

Int 114 50mm



Knurled Brass

Int 111 50mm



Chrome Int 117 32mm



Black Nickel Int 116 32mm



Matt Nickel Int 12 30mm



Chrome Int 31 38mm



Crystal & Polished Chrome

Int 11 30mm Int 115 40mm



Polished Chrome

Int 51	Hole Centres	96mm
Int 52	Hole Centres	128mm
Int 53	Hole Centres	160mm
Int 54	Hole Centres	224mm
Int 55	Hole Centres	288mm



Polished Chrome 76mm

Int 315 Hole Centres



Matt Black

160mm

Hole Centres

Int 99 Hole Centres





Brushed Copper

Int 86 Hole Centres



Brushed Copper Int 88 32mm



Brushed Brass

Hole Centres



Brushed Brass

Int 90 Hole Centres

76mm



Brushed Brass

Int 91 32mm



Polished Chrome

Int 316 32mm

Chrome Int 118 38mm



Chrome Int 120 60mm



Matt Black

Int 100 32mm

Matt Black Int 119 38mm



Matt Black Int 121 60mm



Brushed Copper

Hole Centres Int 80 Hole Centres

320mm 160mm



Brushed Copper

Hole Centres Int 82 Int 83 Hole Centres 128mm



Brushed Nickel

Int 15 Hole Centres

64mm



Brushed Nickel

Int 155 32mm





Knurled Black Int 103 24mm

Knurled Nickle Int 105 320mm



Knurled Nickle Int 106 24mm



Trim Black Int 107 128mm

Int 108 256mm



Trim Brass Int 109 128mm

Int 110 256mm

STORAGE



SAFE DRAWER TO SUIT (600MM UNIT)

Cabinet	Dimensions	Code
Width		
600mm	564 x 400 x 150mm	INT-SAFE





JEWELLERY TRAY

Cabinet	Dimensions	Code
Width	(Adjustable Width)	
600mm	564-614 x 475 x 80mm	INT-JT6
800mm	764-814 x 475 x 80mm	INT-JT8
900mm	864-914 x 475 x 80mm	INT-JT9



SLIV Drawer Box

- Modern Graphite finish
- Soft close technology
- 12mm Slim walls
- Available in three sizes, 84mm(H) x 450mm 199mm(H) x 450mm 167mm(H) x 400mm
- Full height slim wallsno side rails needed
- Dynamic load capacity of 35kg

- Individually flat packed
- Easy assembly, English / German fitting instructions within every box
- These Graphite drawers are a perfect board match to 162 Kronospan







ROBE BASKET

Cabinet	Dimensions	Code
Width	(Adjustable Width)	
600mm	564-614 x 475 x 100mm	INT-RBSK6
800mm	764-814 x 475 x 100mm	INT-RBSK8
900mm	864-914 x 475 x 100mm	INT-RBSK9

TROUSER BASKET

Cabinet	Dimensions	Code
Width	(Adjustable Width)	
800mm	764-814 x 475 x 200mm	INT-TBSK8
900mm	864-914 x 475 x 200mm	INT-TBSK9

SHOE RACK

Cabinet	Dimensions	Code
Width	(Adjustable Width)	
600mm	564-614 x 475 x 180mm	INT-SHR6
800mm	764-814 x 475 x 180mm	INT-SHR8
900mm	864-914 v 475 v 180mm	INT_SHDQ













POP-UP SOCKETS

INT-PLUG
3m lead • 3-pin plug attached • Easy Installation • 2 x USB sockets • 3 x plug sockets

INT-PLUGPOWER
2 x Plug Sockets • 2 x USB sockets • Speaker • IQ Phone Charging



80MM CABLE OUTLET

INT-CABOUTG Grey INT-CABOUTST Brushed Steel



INTEGRATED LIGHTING

Our new integrated lighting range is designed to work with furniture like bookcases, kitchen cabinets, media units and wardrobes. The different types of LED lighting save energy and are ideal for narrow spaces. They can either be controlled by remote control, motion sensors or standard socket switches.





- 12 watt LED lights
- Warm white colour
- Available in three sizes,
 70mm round
 400mm strip
 1900mm strip
- Aluminium housing
- Dimmable remote available
- Motion sensors available
- Easy Install





PULL-DOWN WARDROBE RAIL

INT-WPD45 450-600mmINT-WPD60 600-830mmINT-WPD83 830-1150mm

Weight limit 12kg



CHROME HANGING RAIL

15mm x 30mm oval



END SUPPORT



CENTRE SUPPORT



CORNER RAIL

600mm x 600mm

MAINTENANCE

Our wrapped doors are a durable and easy to clean product, however there are some limitations on their use in certain applications.

It is our recommendation that all end users are made aware that if **high temperatures** or **excessive water** are present this may cause the edges to peel back, which can result in failure of the product.

Areas for particular caution:

- If doors are fitted adjacent to ovens, always ensure that they are shielded from heat using heat deflectors. Doors must not be fitted any less than 750mm above a hob. Contact your supplier if you require more information.
- Never use appliances that generate heat, such as a toaster, directly underneath our doors.
- Never allow concentrated steam (e.g. from a kettle) to be released directly underneath a PVC edged or vinyl wrapped door.
- Never allow a PVC edged or vinyl wrapped door to become saturated with water.
- For cleaning use a damp cloth and a non-abrasive domestic cleaner, do NOT use bleach.

With the correct care your doors will give you many years of trouble free service.

This customer care information does not affect your statutory rights.





